Gyroresonance Between Electromagnetic Ion Cyclotron Waves and Particles in a Multi-ion Plasma^{*}

HE Huiyong (贺慧勇)^{1,2}, CHEN Liangxu (陈良旭)¹, TIAN Tian (田天)³, HE Yihua (贺艺华)¹, LI Yajie (李亚捷)¹, NIE Liuying (聂六英)¹

¹School of Physics and Electronic Sciences, Changsha University of Science and Technology, Changsha 410004, China

 $^2 \mathrm{State}$ Key Laboratory of Space Weather, Beijing 100190, China

³School of Earth and Space Sciences, Peking University, Beijing 100871, China

Abstract The gyroresonant interaction between electromagnetic ion cyclotron (EMIC) waves and energetic particles was studied in a multi-ion (H⁺, He⁺, and O⁺) plasma. The minimum resonant energy E_{\min} , resonant wave frequency ω , and pitch angle diffusion coefficient $D_{\alpha\alpha}$ were calculated at the center location of the symmetrical ring current: $r \approx 3.5 R_{\rm E}$ with $R_{\rm E}$ the Earth's radius. E_{\min} is found to decrease rapidly from 10 MeV to a few keV with the increase in ω in three bands: H⁺-band, He⁺-band and O⁺-band. Moreover, EMIC waves have substantial potential to scatter energetic (~100 keV) ions (mainly H⁺ and He⁺) into the loss cone and yield precipitation loss, suggesting that wave-particle interactions contribute to ring current decay.

Keywords: wave-particle interaction, ring current decay, EMIC waves, multi-ion plasma

PACS: 94.20.Rr, 52.35.Hr, 94.30.Lr

1 Introduction

Cyclotron wave-particle interaction is an active process occurring in space plasma since it can account for synchrotron radiation in the Jovian inner magnetosphere^[1] and for stochastic acceleration and pitch angle scattering of energetic particles in the radiation belts of the Earth $^{[2\sim11]}$. Fluxes of outer radiation belt electrons are highly variable^[12] during geomagnetic storms, which are found to be driven by wave-particle interactions^[13,14], together with drift resonance with ultra low frequency (ULF) waves $^{[15,16]}$. Electromagnetic waves are found to easily propagate over a wide range of magnetosphere^[17,18] and further enhance this variation in flux. The terrestrial ring current is usually located at distances between 2 $R_{\rm E}$ to 9 $R_{\rm E}$ and is found to be strongly associated with geomagnetic storms. There are three dominant mechanisms responsible for the ring current decay, namely Coulomb collision processes, charge exchange, and pitch angle diffusion by EMIC waves. In previous work, HE et al.^[19] presented an evaluation of the characteristics of wave-particle interaction in a single hydrogen plasma and found that EMIC waves can efficiently scatter protons into the loss cone and lead to the ring current decay. However, since the main carriers of the storm ring current are positive ions (including H^+ , He^+ , and O^+), with energies from about 1 keV to a few hundred keV, it is important to study wave-particle interactions in a multi-ion plasma. Further, since the relativistic effect is found to be appreciable as resonant energies approach 10 keV^[20,21], a fully relativistic method is needed to evaluate acceleration and loss mechanisms^[22~24]. Here, we shall therefore further analyze gyroresonant interaction between EMIC waves and ring current ions using fully relativistic conditions, including minimum resonant energy, resonant wave frequency, and pitch angle diffusion coefficient.

2 Dispersion relation and minimum resonant energy

The refractive index $\mu = ck/\omega$ for parallelpropagating EMIC waves in a multi-ion plasma can be written to be

$$\mu^2 = 1 - \frac{\omega_{\rm pe}^2}{\omega(\omega + |\Omega_{\rm e}|)} - \sum_{\sigma=1}^3 \frac{\omega_{\rm p\sigma}^2}{\omega(\omega - \Omega_{\sigma})}, \qquad (1)$$

where $\sigma = 1, 2, 3$ refers to H⁺, He⁺ and O⁺, respectively; k is the wave number, c is the speed of light, $\omega_{\rm pe}$ and $|\Omega_{\rm e}|$ denote the plasma frequency and gyrofrequency of electrons; $\omega_{\rm p\sigma}$ and Ω_{σ} are the plasma frequency and gyrofrequency of ions. In the following, we will focus on the location $r = 3.5R_{\rm E}$ where the symmetrical ring current primarily locates and choose H⁺, He⁺ and O⁺ fractional ion number densities respectively as $\eta_1 = 0.7, \eta_2 = 0.2$, and $\eta_3 = 0.1$ throughout this study.

In Fig. 1, we present the EMIC wave dispersion curves for two cases $\rho = \omega_{\rm pe}^2/|\Omega_{\rm e}|^2 = 50$ and 100,

^{*}supported by National Natural Science Foundation of China (Nos. 40874076, 40774078, 40774079 and 40536029), the Special Fund for Public Welfare Industry (meteorology) GYHY200806072, and the Visiting Scholar Foundation of State Key Laboratory for Space Weather, Chinese Academy of Sciences

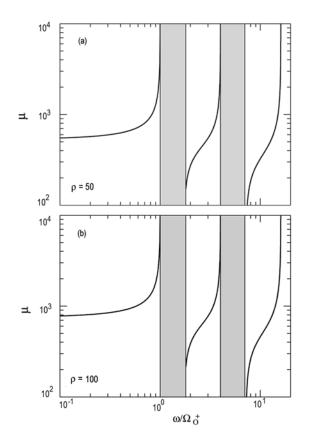


Fig.1 μ in dispersion relation Eq. (1) against the scaled wave frequency

respectively corresponding to higher and lower geomagnetic activities. We shall refer to three illustrated wave bands $0 < \omega < \Omega_{\rm O^+}$, $\omega_{\rm He^+} < \omega < \Omega_{\rm He^+}$ and $\omega_{\rm H^+} < \omega < \Omega_{\rm He^+}$, as the oxygen, helium, and hydrogen bands. Here $\omega_{\rm He^+}$ and $\omega_{\rm H^+}$ stand for the respective cutoff frequencies for helium and hydrogen bands where the refractive index μ is zero. Field-aligned EMIC waves can not propagate in the stop-bands specified by $\Omega_{\rm O^+} < \omega < \omega_{\rm He^+}$ and $\Omega_{\rm He^+} < \omega < \omega_{\rm H^+}$.

The general resonant equation for interaction between field-aligned EMIC waves and ions (with velocity v and pitch angle α) can be written as

$$\omega - k v_{//} = \Omega_{\sigma} / \gamma, \qquad (2)$$

where $v_{//} = v \cos \alpha$, the resonant relativistic Lorentz factor γ , can be derived by Eqs. (1) and (2):

$$\gamma = \frac{-1 + \mu [(\mu^2 - 1)(1 + p_{\perp}^2/c^2)\omega^2/\Omega_{\sigma}^2 + 1]^{1/2}}{(\mu^2 - 1)\omega/|\Omega_{\sigma}|}, \quad (3)$$

where p_{\perp} is the perpendicular component of momentum scaled by rest mass m; the minimum resonant kinetic energy $E_{\min} = (\gamma - 1)mc^2$ can be obtained by setting $p_{\perp} = 0$ in Eq. (3):

$$E_{\min} = \left\{ \frac{-1 + \mu [(\mu^2 - 1)\omega^2 / \Omega_{\sigma}^2 + 1]^{1/2}}{(\mu^2 - 1)\omega / |\Omega_{\sigma}|} - 1 \right\} mc^2.$$
(4)

Fig. 2 shows examples of the minimum resonant kinetic energy E_{\min} in Eq. (4) as a function of the scaled wave frequency. The minimum energy E_{\min} is found to decrease very rapidly from an energy of 10 MeV to a few keV as wave frequency ω increases at each band,

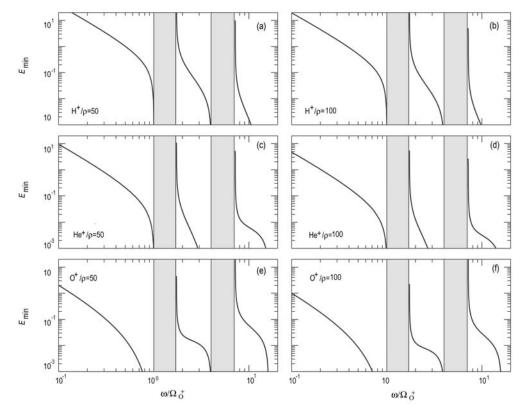


Fig.2 Minimum resonant energy E_{\min} (MeV) as a function of ω/Ω_{O^+} for EMIC in gyroresonance with ions H⁺ (a)~(b), He⁺ (c)~(d), and O⁺ (e)~(f)

HE Huiyong et al.: Gyroresonance Between EMIC Waves and Particles in a Multi-ion Plasma

becoming very small as wave frequency approaches the cutoff frequency ω_{He^+} or ω_{H^+} since $\mu \to 0$ there. Meanwhile, as the parameter ρ increases, E_{\min} basically decreases, implying that wave-particle interaction tends to occur in a higher density region (or a weaker ambient magnetic field region).

3 Resonant frequency and diffusion coefficient

The resonant frequency region is critical for understanding the features of wave-particle interaction. In Fig. 3, we present the scaled resonant wave frequency for EMIC-ion interactions at a specified kinetic energy of $E_{\rm k}=100$ keV with $\rho = 50$ and 100. Resonant wave frequency range is found to increase with the increase in pitch angle α , particularly near $\alpha = 90^{\circ}$. However, resonant wave frequency range is not sensitive to ρ since the refractive index μ is not sensitive to ρ (see Fig. 1).

In order to evaluate pitch angle scattering and, correspondingly, the ring current decay by EMIC-ion interaction, for EMIC wave power of B_w^2 , we shall adopt the standard Gaussian frequency band with a peak ω_m , a half width $\delta \omega$, lower cutoff ω_1 , and upper cutoff ω_2 :

 $B_{\rm w}^2 = \begin{cases} B_{\rm n}^2 \exp[-(\omega - \omega_{\rm m})^2 / \delta \omega^2] & \text{for } \omega_1 \le \omega \le \omega_2, \\ \\ 0 & \text{otherwise,} \end{cases}$ (5)

with the normalized parameter B_n^2 given by:

$$B_{\rm n}^2 = \frac{2B_{\rm t}^2}{\pi^{1/2}\delta\omega} \left[\operatorname{erf}\left(\frac{\omega_2 - \omega_{\rm m}}{\delta\omega}\right) + \operatorname{erf}\left(\frac{\omega_{\rm m} - \omega_1}{\delta\omega}\right) \right]^{-1},\tag{6}$$

where $B_{\rm t}$ is the wave magnetic field strength. The pitch angle diffusion coefficient $D_{\alpha\alpha}$ can be expressed by ^[27]:

$$D_{\alpha\alpha} = \frac{\Omega_{\sigma}^2}{p^2} \left(\frac{p^2}{\gamma^2} I_0 - 2\frac{cp}{\gamma} I_1 \cos\alpha + c^2 I_2 \cos^2\alpha \right)$$
(7)

and

$$I_n = \pi \sum_{\omega_r} \left\{ \frac{B_{\omega}^2}{B_0^2} \left(\frac{\omega_r}{ck_r} \right)^n \left| 1 - \cos \alpha \frac{p}{\gamma} \frac{\mathrm{d}k}{\mathrm{d}\omega} \right|_{\omega = \omega_r}^{-1} \right\}, \quad (8)$$

where n = 0, 1, 2; ω_r (or k_r) is the resonant frequency (or the resonant wave number) which obeys the resonant condition Eq. (2); $dk/d\omega$ is calculated by the dispersion relation (1) at each ω_r , B_0 is the equatorial ambient magnetic field.

Based on previous work ^[27,28], we choose the representative values of wave parameters listed in Table 1 where $\delta \omega = (\omega_2 - \omega_1)/4$ and $\omega_{\rm m} = (\omega_1 + \omega_2)/2$.

Table 1. Parameters for EMIC-ion interaction at $3.5R_{\rm E}$

	H^+ band	He^+ band	O^+ band
ω_1	$0.4\Omega_{\rm H^+}$	$0.5\Omega_{\rm He^+}$	$0.5\Omega_{\rm O^+}$
ω_2	$0.8\Omega_{\mathrm{H^+}}$	$0.95\Omega_{\rm He^+}$	$0.8\Omega_{\mathrm{O}^+}$
B_{t}	$1 \ \mathrm{nT}$	1 nT	$1 \ \mathrm{nT}$

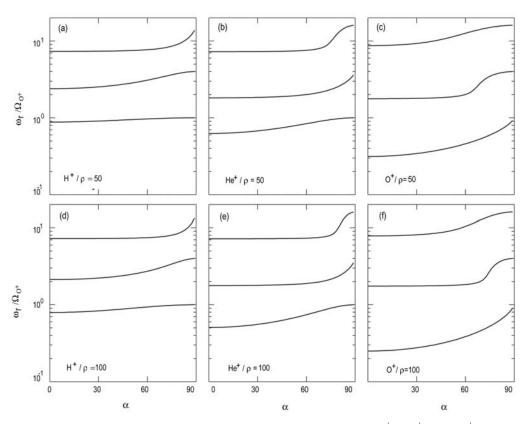


Fig.3 Scaled resonant wave frequency for interactions between EMIC and ions H⁺, He⁺, and O⁺ in different bands for $\rho = 50$ (upper) and $\rho = 100$ (lower)

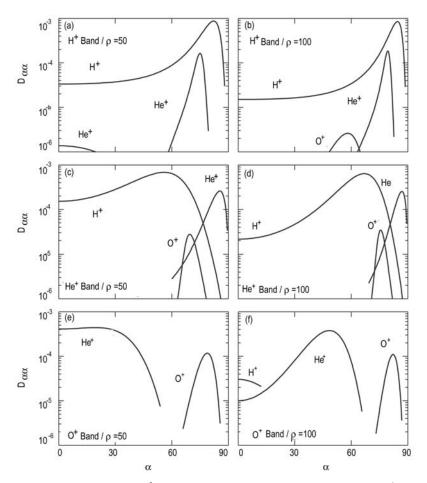


Fig.4 Pitch angle diffusion coefficient $D_{\alpha\alpha}$ (s⁻¹) due to interactions between ions with H⁺ band (a) ~ (b), He⁺ band (c) ~ (d), and O⁺ band (e) ~ (f)

In Fig. 4, we plot pitch angle diffusion coefficients as a function of pitch angle α due to interactions between EMIC waves in different bands with ions. It is shown that both H⁺ and He⁺ bands can efficiently drive energetic H⁺ ions into the loss-cone since diffusion coefficients cover a wide range of angles and approach a peak of $\sim 10^{-3} \text{ s}^{-1}$ (see Panels (a) \sim (d)), while the O⁺ band is capable of scattering those energetic He⁺ ions into the loss-cone with a peak value of $4 \times 10^{-4} \text{ s}^{-1}$ (see Panels (e) \sim (f)). However, EMIC waves are less efficient in scattering O^+ ions into the loss cone since diffusion coefficients are smaller and primarily located in higher pitch angle regions near or above 60°. Since the symmetrical ring current is found to occur primarily within $r = 4R_{\rm E}$ during the strong geomagnetic storms, while the asymmetrical ring current generally stays beyond $r = 4R_{\rm E}$, the above results indicate that EMIC waves could be an active candidate responsible for ring current decay.

4 Summary

In this study, a detailed investigation of the gyroresonant interaction between EMIC waves and energetic ions in a multi-ion (H⁺, He⁺, and O⁺) plasma was presented. We calculated minimum resonant energy $E_{\rm min}$, resonant wave frequency ω , and the pitch angle diffusion coefficient for a specified kinetic energy $E_{\rm k} = 100$ keV at $r \approx 3.5 R_{\rm E}$ where the symmetrical ring current primarily occurs. $E_{\rm min}$ is found to decrease with the increase in ω very rapidly for three bands, typically from energy of ~ 10 MeV to a few keV. It is shown that EMIC waves can cause efficient pitch angle scattering of energetic ions H⁺ and He⁺, and yields precipitation loss at $r = 3.5 R_{\rm E}$, further supporting the previous result that cyclotron wave-particle interaction indeed provides an efficient mechanism for the ring current decay.

References

- Xiao F L, Thorne R M. 2006, Planet. Space Sci., 54: 405
- Lu Q M, Wang L Q, Zhou Y, Wang S. 2004, Chin. Phys. Lett., 21: 129
- 3 Wang D Y, Huang G L, Lu Q M. 2004, Chin. Phys. Lett., 21: 1997
- 4 Xiao F L, Zheng H N, Wang S. 2005, Chin. Phys. Lett., 22: 1552

HE Huiyong et al.: Gyroresonance Between EMIC Waves and Particles in a Multi-ion Plasma

- 5 Xiao F L, Zheng H N, Wang S. 2005, Chin. Phys. Lett., 22: 517
- 6 Xiao F L, Zheng H N, Wang S. 2005, Plasma Sci. Tech., 7: 2973
- 7 Xiao F L, Feng X S. 2006, Plasma Sci. Tech., 8: 279
- 8 Xiao F L, Zhou Q H, Zheng H N, et al. 2006, J. Geophys. Res., 111: A08208
- 9 Xiao F L, Thorne R M, Summers D. 2007, Planet. Space Sci., 55: 1257
- 10 Xiao F L, Chen L J, Zheng H N, Wang S. 2007, J. Geophys. Res., 112: A10214
- 11 Xiao F L, Su Z P, Zheng H N, Wang S. 2009, J. Geophys. Res., 114: A03201
- Baker D N, Blake J B, Klebesadel R W, et al. 1986,J. Geophys. Res., 91: 4265
- 13 Li X. 2004, Space Weather, 2: S03006
- 14 Li L, Cao J, Zhou G. 2005, J. Geophys. Res., 110: A03203
- 15 Zong Q G, Zhou X Z, Li X, et al. 2007, Geophys. Res. Lett., 34: L12105
- 16 Zong Q G, Wang Y F, Yang B, et al. 2008, Sci. China Ser E-Tech. Sci., 51: 1
- 17 Xiao F L, Chen L J, Zheng H N, et al. 2008, Chin. Phys. Lett., 25: 340

- 18 Xiao F L, Chen L J, Zheng H N, et al. 2008, Plasma Sci. Tech., 10: 546
- 19 He H Y, Chen L X, Li J F. 2008, Chin. Phys. Lett., 25: 3511
- 20 Xiao F L, Thorne R M, Summers D. 1998, Phys. Plasmas 5: 2489
- 21 Xiao F L, Thorne R M, Gurnett D A, et al. 2003, Geophys. Res. Lett., 30: 1479
- 22 Xiao F L. 2006, Plasma Phys. Control. Fusion, 48: 203
- 23 Xiao F L, Zhou Q H, Li C X, et al. 2008, Plasma Phys. Control. Fusion, 50: 062001
- 24 Xiao F L, Shen C L, Wang Y M, et al. 2008, J. Geophys. Res., 113: A05203
- 25 Lyons L R, Thorne R M, Kennel C F. 1972, J. Geophys. Res., 77: 3455
- 26 Glauert S A, Horne R B. 2005, J. Geophys. Res., 110: A04206
- 27 Summers D. 2005, J. Geophys. Res., 110: A08213
- 28 Summers D, Ni B, Meredith N P. 2007, J. Geophys. Res., 112: A04207

(Manuscript received 31 October 2008) (Manuscript accepted 15 April 2009)

E-mail address of HE Huiyong: he_37@163.com